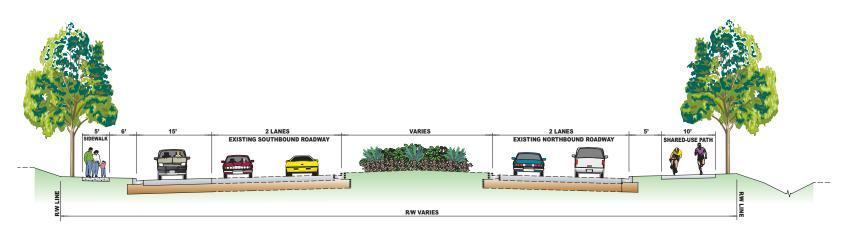
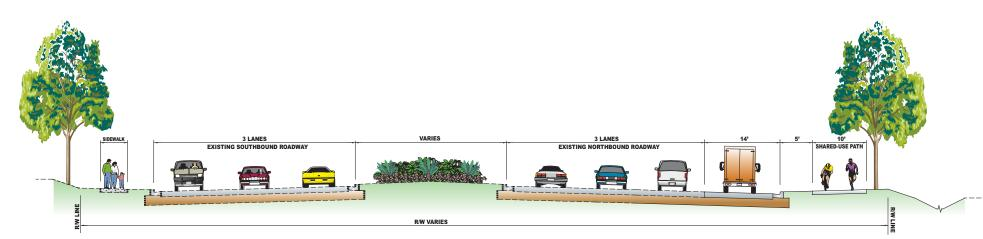
Alternative 6 Typical Sections



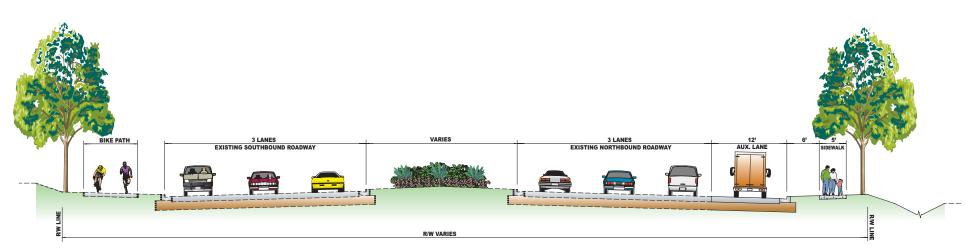
MIDCOUNTY HIGHWAY (MD 124) TYPICAL SECTION

FROM GOSHEN ROAD TO MONTGOMERY VILLAGE AVE.



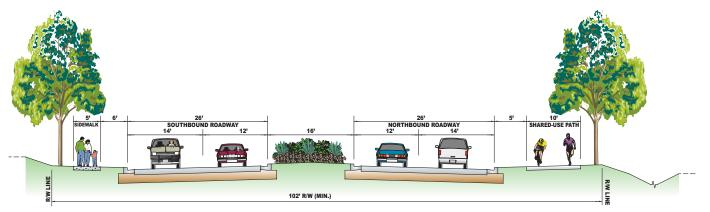
MONTGOMERY VILLAGE AVE. TYPICAL SECTION

FROM MIDCOUNTY HIGHWAY (MD 124) TO MD 355



MD 355 TYPICAL SECTION

FROM CHRISTOPHER AVE. TO WATKINS MILL ROAD



WATKINS MILL ROAD / MIDCOUNTY HIGHWAY TYPICAL SECTION

FROM MD 355 TO RIDGE ROAD (MD 27)