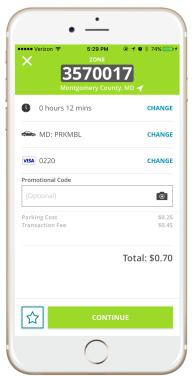
Parkmobile

How To Pay with Parkmobile



1

Sign in to your existing Parkmobile account or create one using your email, license plate, and a payment method



2

Enter in the Location # (Zone) listed on the meter stickers & choose your parking duration

VEHICLE MD: PRKMBL DURATION 00:12:000 HOURS MADDES SECONDS Parking Ends Oct 12:5:41 pm PAYMENT \$0.70 VIEN 0220 START PARKING Confirm your

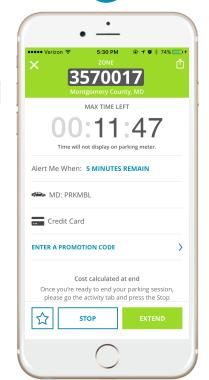
information, including

location, license plate,

time, & cost

3

3570017



4

A ticker will count down your time remaining. You may stop your session early or extend if you haven't reached the meter max

Parkmobile Perks

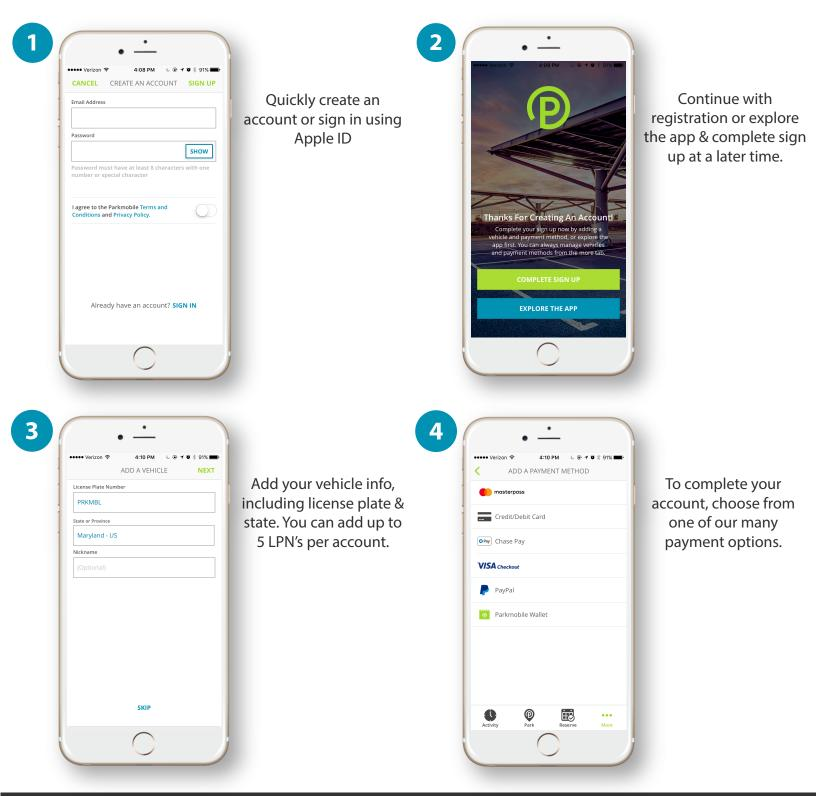
- Easy to register and use
- Saves you time and money
- Extend your parking session on-the-go (if you haven't reached the meter max)
- Link payment to CC, Chase Pay, MasterPass, PayPal, or Visa Checkout (where accepted)

- Save "Favorite" and recently used zones
- Stop time early to avoid unused minutes
- Set customizable parking expiration reminders
- Add up to 5 license plate numbers on your account at a time

Parkmobile

Registration is Quick and Easy!

Set up your Parkmobile Account in Just a Few Simple Steps:



AVAILABLE FOR: 🗯 🗰 🚝