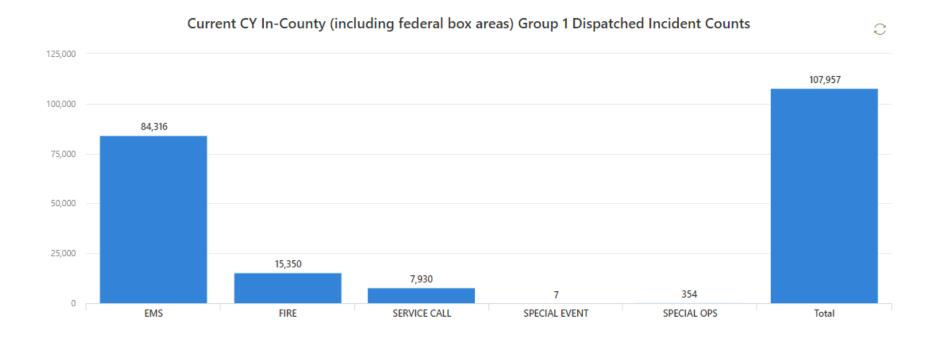
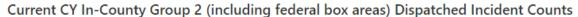
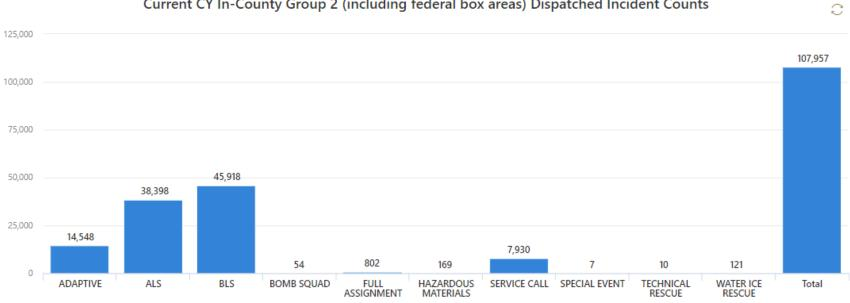
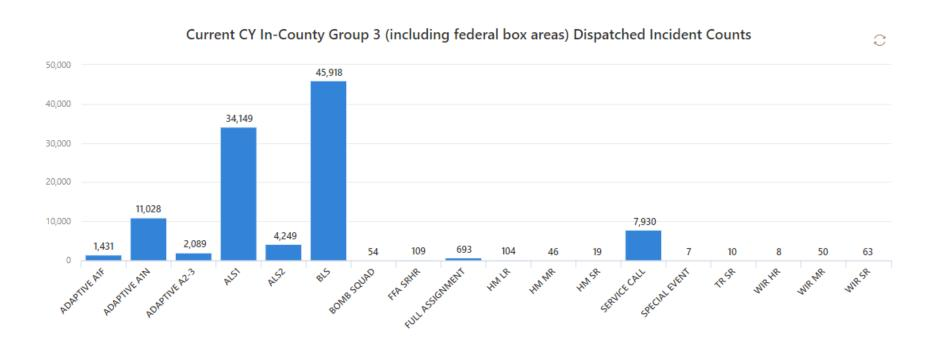
CY2020 CAD Dispatched Incidents, Unit Responses, & NFIRS Totals

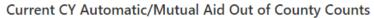


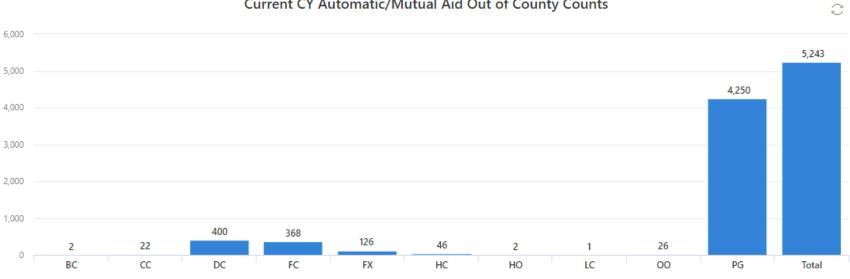




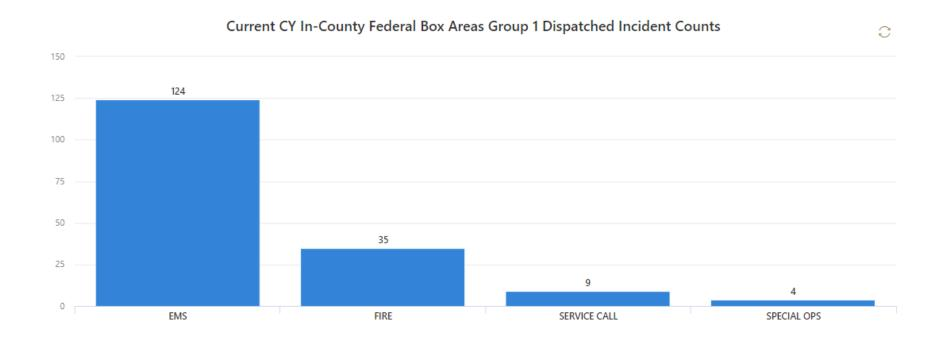




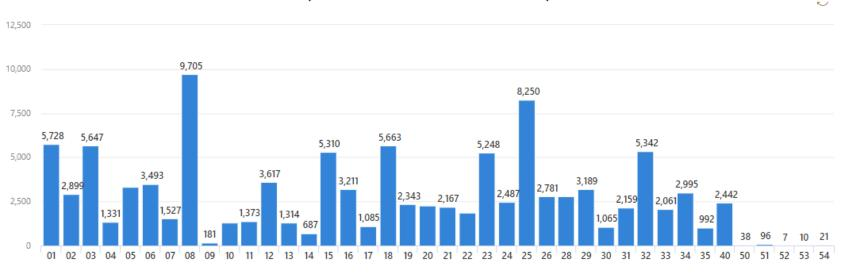




OO=Generic Out of County / HO-HC=Howard



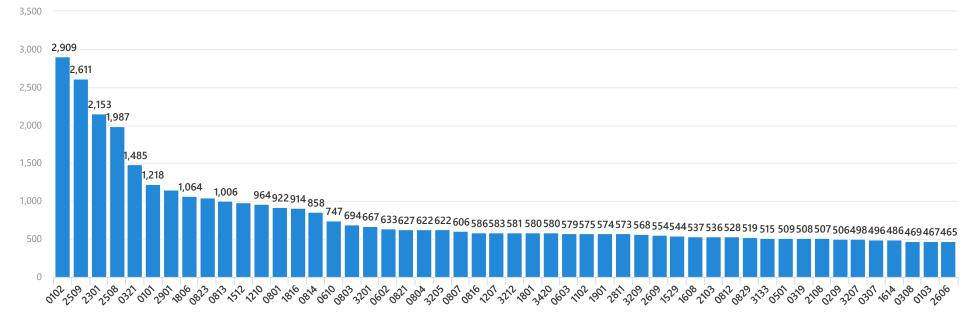
CY20 Total Dispatched Incidents Within Station Response Areas

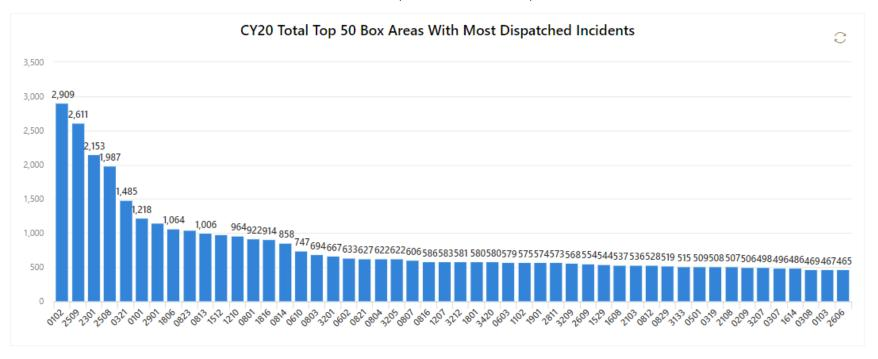


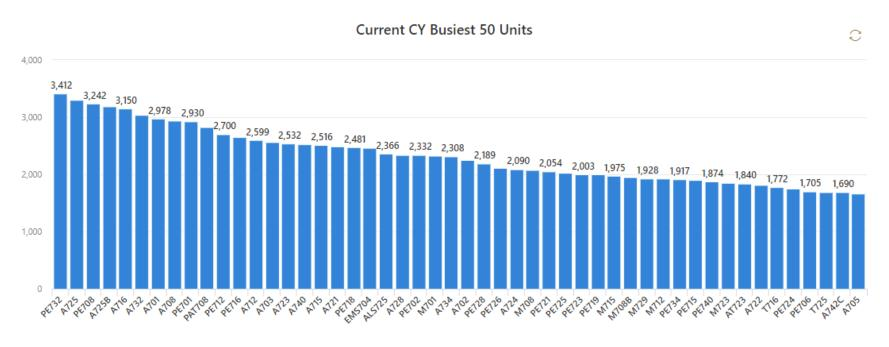
Fire Rescue Station Area

CY20 Total Top 50 Box Areas With Most Dispatched Incidents

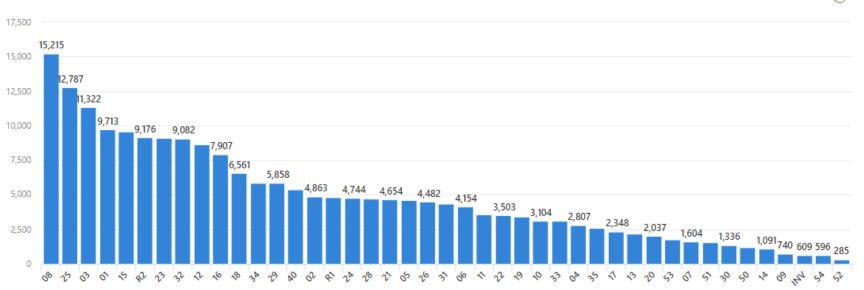


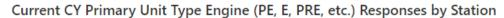


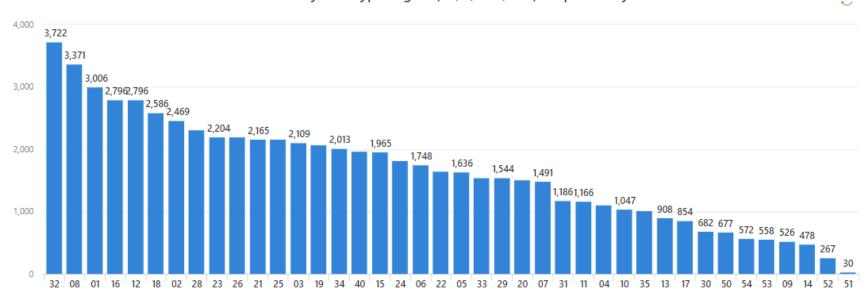




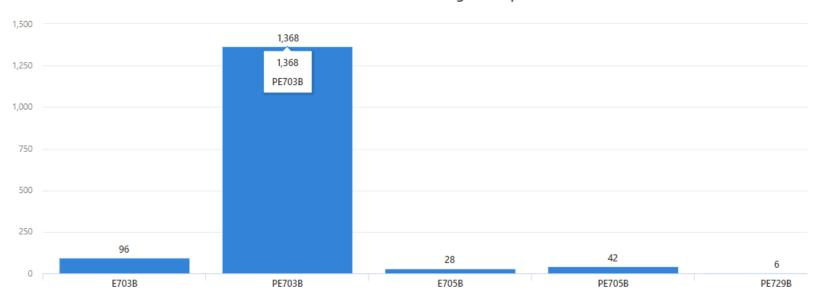




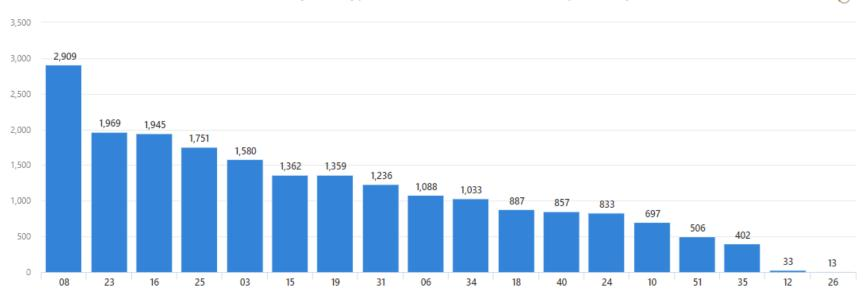


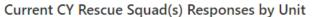


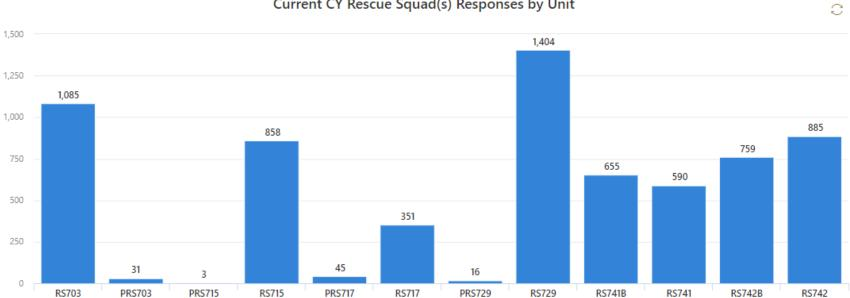
Current CY "Bravo" Engine Responses

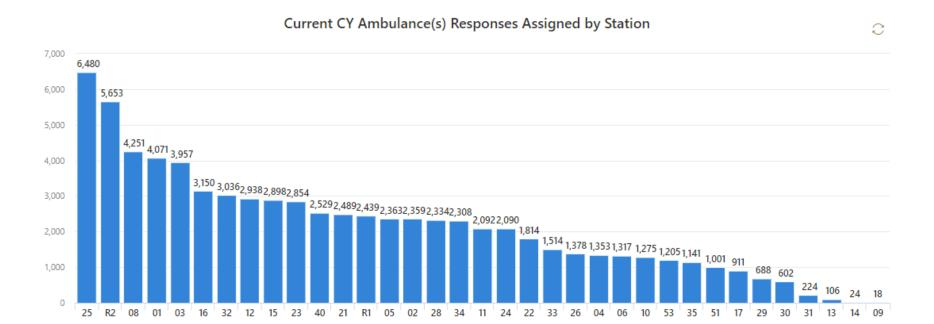




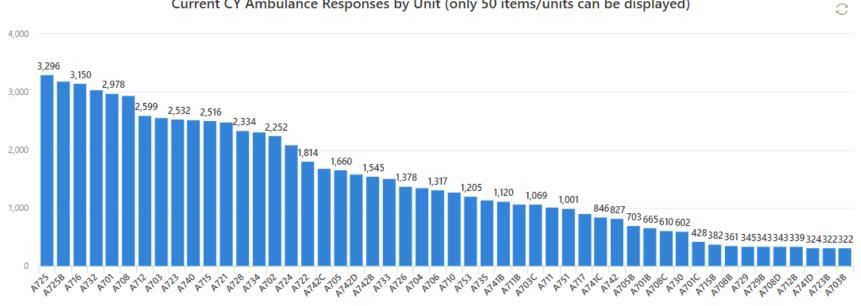


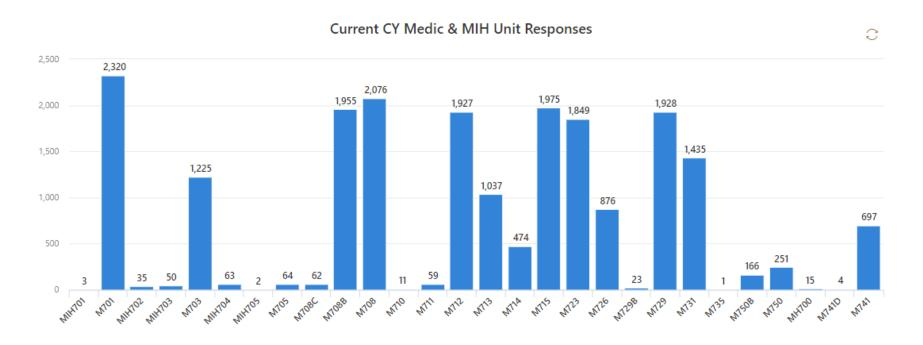




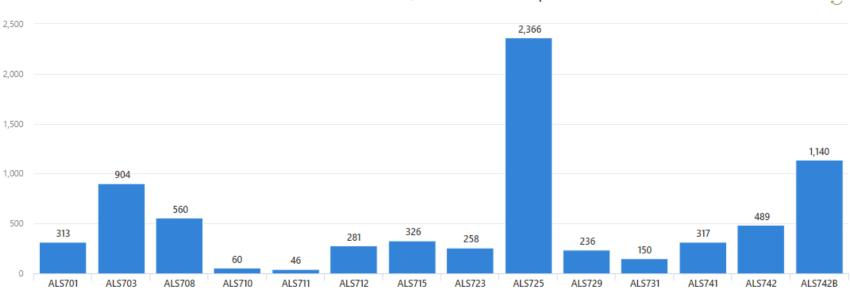


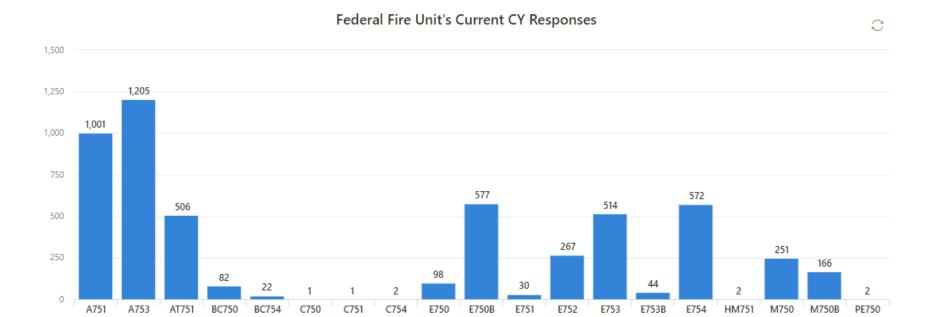
Current CY Ambulance Responses by Unit (only 50 items/units can be displayed)



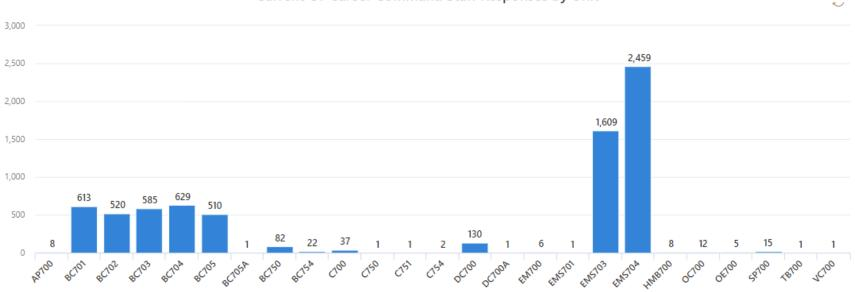


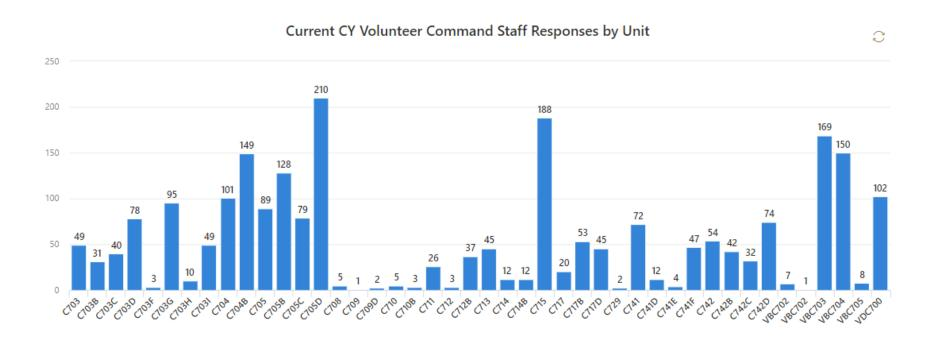




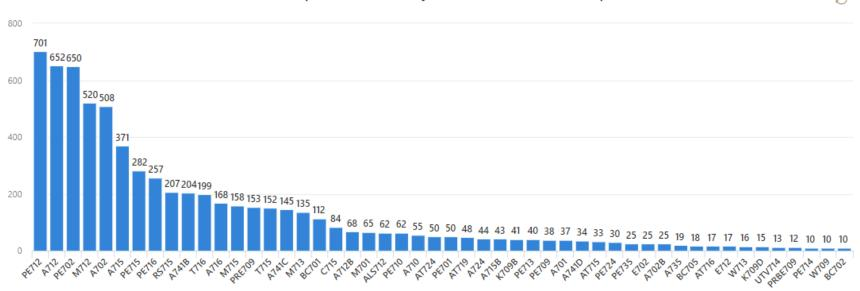








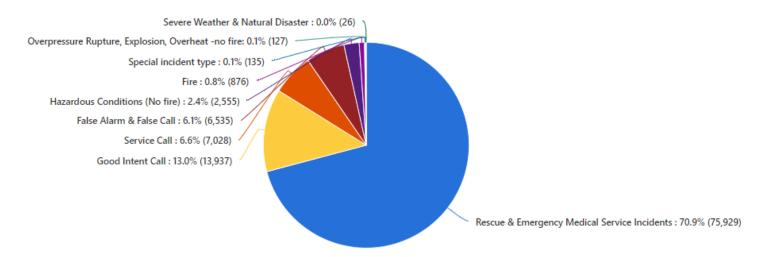
Current CY Top 50 Out of County Auto/Mutual Aid Unit Responses



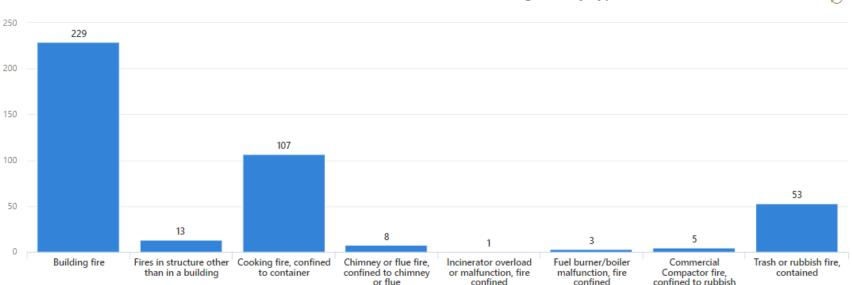
The incident count groupings and comparisons below are National Fire Incident Reporting System (NFIRS) coding standards entered by MCFRS providers into the FireApp Records Management System after they determined what the actual situation found/incident type was upon their arrival on-scene.

Current CY Actual Situation Found/Incident Type Documented by MCFRS Providers





Current CY Actual NFIRS Documented Building Fires by Type



For the chart below more accurate EMS and patient care documentation is contained within the MCFRS electronic patient care (ePCR) database. However, the data elements shown below are documented by MCFRS providers and transmitted to the state fire marshal and then to the National Fire Information Council, the NFPA etc.

Emergency Medical Service Incident

Rescue, emergency medical service (EMS) incident, other

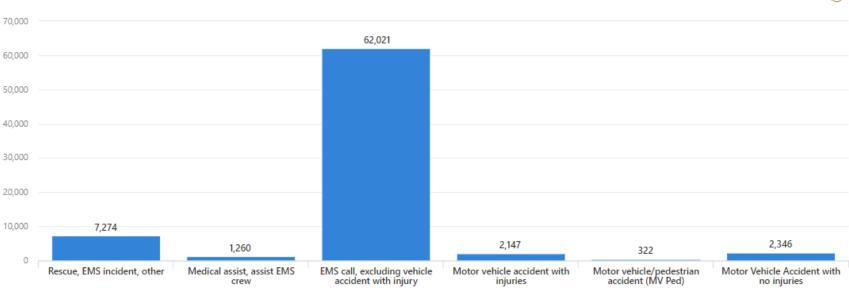
300 Rescue and EMS incident, other.

311 Medical assist, assist EMS crew. Includes incidents where medical assistance is provided to another group/agency that has primary EMS responsibility. (Example, providing assistance to another agency-assisting EMS with moving a heavy patient.)

Emergency medical service incident

- 321 EMS call. Includes calls when the patient refuses treatment. Excludes vehicle accident with injury (322) and pedestrian struck (323).
- 322 Motor vehicle accident with injuries. Includes collision with other vehicle, fixed objects, or loss of control resulting in leaving the roadway.
- 323 Motor vehicle/pedestrian accident (MV Ped). Includes any motor vehicle accident involving a pedestrian injury.
- 324 Motor vehicle accident with no injuries.
- 320 Emergency medical service incident, other.





The chart below depicts how MCFRS providers documented the actual primary type of situation found/incident types, which relate to NFIRS documented rescues. This data is transmitted to the state fire marshal and then to the National Fire Information Council, the NFPA etc. Use the following matrix to determine the description of the coding:

Lock-In

331 Lock-in. Includes opening locked vehicles and gaining entry to locked areas for access by caretakers or rescuers, such as a child locked in a bathroom. Excludes lock-outs (511).

Search for lost person

- 341 Search for person on land. Includes lost hikers and children, even where there is an incidental search of local bodies of water, such as a creek or river.
- 342 Search for person in water. Includes shoreline searches incidental to a reported drowning call.
- 343 Search for person underground. Includes caves, mines, tunnels, and the like.
- 340 Search for lost person, other.

Extrication, rescue

- 351 Extrication of victim(s) from building or structure, such as a building collapse. Excludes high-angle rescue (356).
- 352 Extrication of victim(s) from vehicle. Includes rescues from vehicles hanging off a bridge or cliff.
- 353 Removal of victim(s) from stalled elevator.
- 354 Trench/Below-grade rescue.
- 355 Confined space rescue. Includes rescues from the interiors of tanks, including areas with potential for hazardous atmospheres such as silos,

wells, and tunnels.

- 356 High-angle rescue. Includes rope rescue and rescues off of structures.
- 357 Extrication of victim(s) from machinery. Includes extrication from farm or industrial equipment.
- 350 Extrication, rescue, other.

Water and ice-related rescue

- 361 Swimming/Recreational water areas rescue. Includes pools and ponds. Excludes ice rescue (362).
- 362 Ice rescue. Includes only cases where victim is stranded on ice or has fallen through ice.
- 363 Swift-water rescue. Includes flash flood conditions.
- 364 Surf rescue.
- 365 Watercraft rescue. Excludes rescues near the shore and in swimming/recreational areas (361). Includes people falling overboard at a significant distance from land.
- 360 Water and ice-related rescue, other.

Electrical rescue

- 371 Electrocution or potential electrocution. Excludes people trapped by power lines (372).
- 372 Trapped by power lines. Includes people trapped by downed or dangling power lines or other energized electrical equipment.
- 370 Electrical rescue, other.

Rescue or EMS standby

381 Rescue or EMS standby for hazardous conditions. Excludes aircraft standby (462).



