

VISION ZERO MONTGOMERY COUNTY

OCTOBER 2021 UPDATE TO PBTSAC



Overview of FY22 Work Plan

Quarter One Highlights

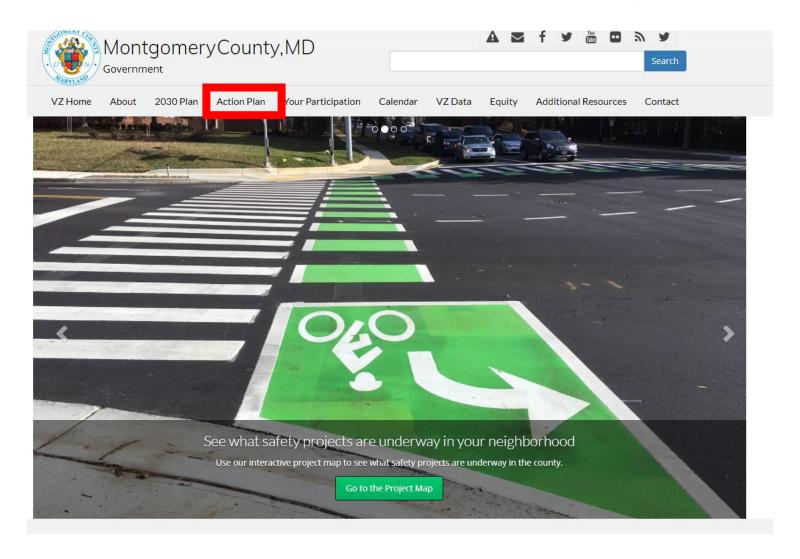
Crash Trends through September 2021

Vision Zero Action Plan

2030 Action Plan and FY22 Work Plan

FY22-23 Work Plan

Where can I find the full text of the current two-year work plan?



ACTION PLAN & WORK PLAN

How the long-term and short-term plans relate

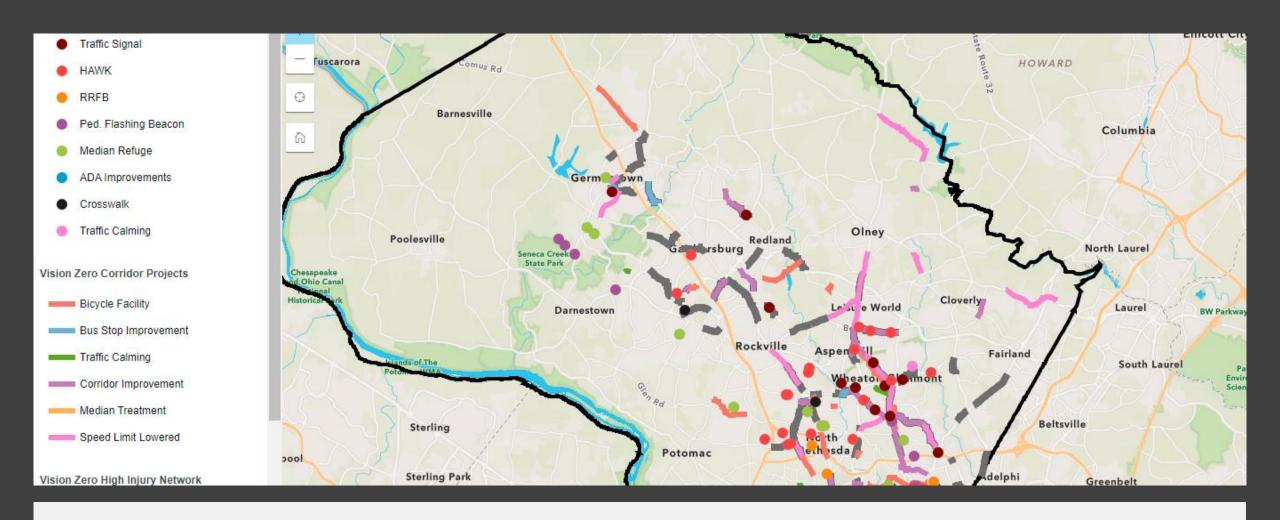


^{*}There are 66 total tasks under Safe Streets, but 3 are also listed under Safe Transportation, so removed from chart above to avoid double counting.

Priority Action Items

Top 10 action items

- S-1: High Injury Network Projects
- S-3: Frequent, Protected Crossings
- S-4: Signal Timing and Phasing
- S-7: Separated, Low-Stress Bicycle Facilities
- S-11: Improved Lighting
- S-13: Sidewalk Construction and Upgrades
- M-1: Examine Speed Limit on all Projects
- T-1: Ped and Bike Improvements along New Transportation Projects
- T-2: Transit Stop Safety
- P-4: Ending Impaired Driving Deaths



Project Map

Find the latest details on projects in your neighborhood by checking out the <u>interactive</u> <u>project map</u>, visiting the <u>MCDOT project page</u>, or the <u>SHA project portal</u>.

Implementing Vision Zero

FY22 Quarter One Highlights



FY22-Q1 HIGHLIGHTS



New Beacons

Installed 3 Pedestrian Hybrid Beacons along Bel Pre Road.
Outreach to drivers and pedestrians at local shopping plazas and schools to raise awareness of new devices.

Installed PHB at Spring St and First Ave in Silver Spring.



Road Safety Audits

Advancing road safety audits in Aspen Hill (Connecticut Avenue and Georgia Avenue). Received technical assistance for bi-county audit of New Hampshire Avenue south of I-495.



Safe Walking Routes

Advancing Grove Street Neighborhood Greenway Pilot with installation of walking lane and traffic calming devices.



Bikeway Construction

Planning Place
Bethesda Loop Projects
Emory Lane/ Muncaster Mill
Kensington Pkwy
White Flint West
Frederick Rd

Quarter One Full Update

Updates on all action items will be made quarterly on the website

- List at top for recent highlights
- Breakout showing progress on priority action items
- List of all action items similar to reporting for prior plan

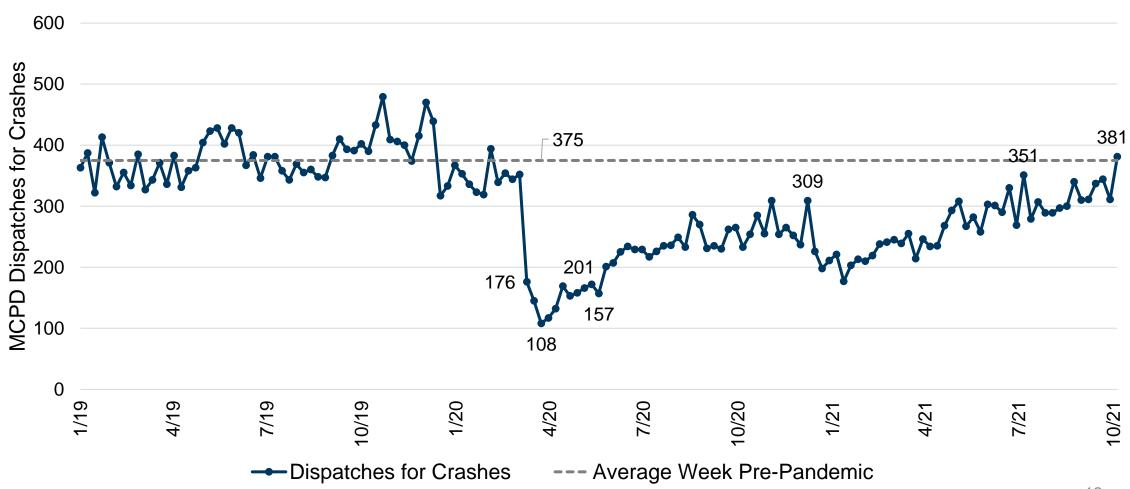
Crash Data

Recent Trends and
Comparing to
Pre-Pandemic Activity

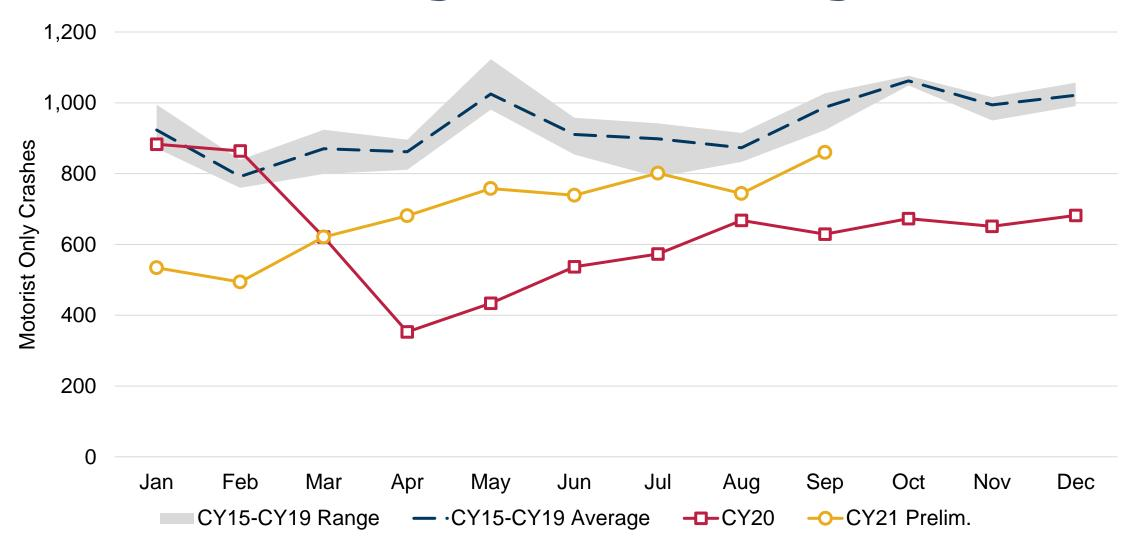


Crash Dispatches by Week

Comparing 2020 and 2021 Weekly Crashes to 2019

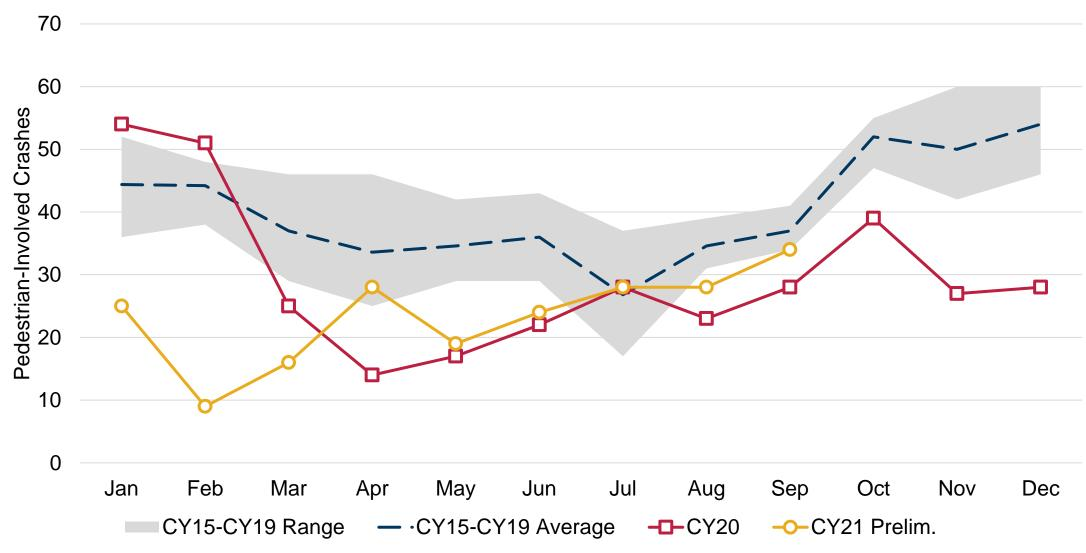


Motorist Only Collisions by Month



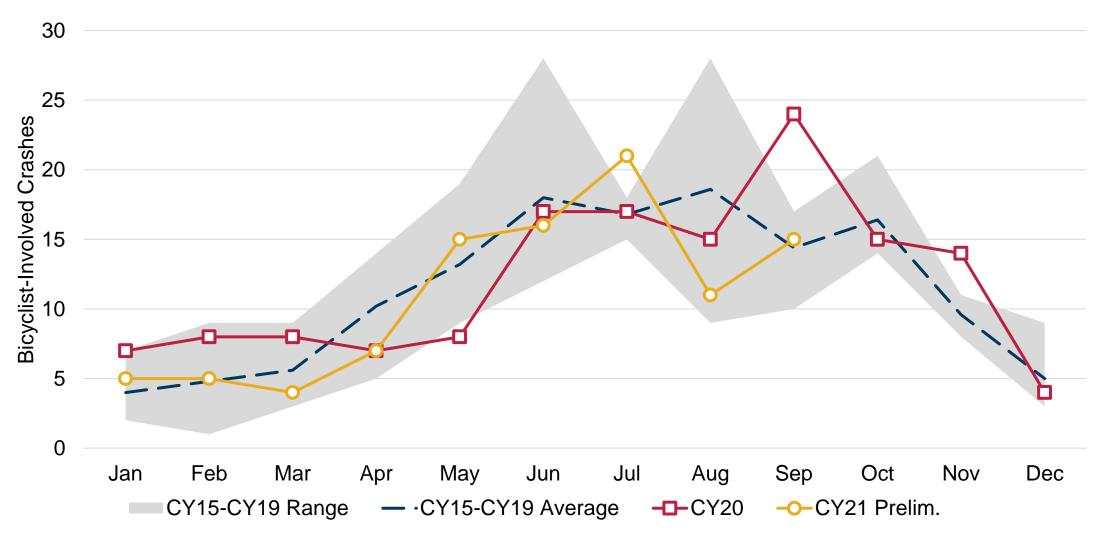
Source: MCPD. Includes MCPD, RPD, TPPD, GPD, and M-NCPPC MC police reports. Data retrieved 10/20/21. 2021 data are preliminary.

Pedestrian Collisions by Month



Source: MCPD. Includes MCPD, RPD, TPPD, GPD, and M-NCPPC MC police reports. Data retrieved 10/20/21. 2021 data are preliminary.

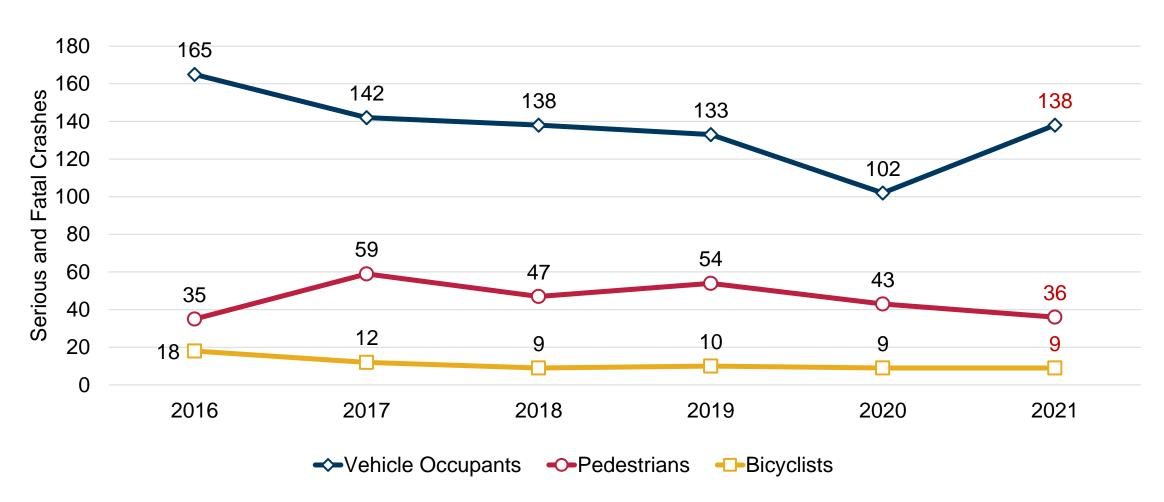
Bicyclist Collisions by Month



Source: MCPD. Includes MCPD, RPD, TPPD, GPD, and M-NCPPC MC police reports. Data retrieved 10/20/21. 2021 data are preliminary.

Serious and Fatal Crashes

Comparing January 1 - September 30 for each year



Source: MCPD. Includes MCPD, RPD, TPPD, GPD, and M-NCPPC MC police reports. Data retrieved 10/20/21. Includes crashes where at least one party suffered serious or fatal injuries. 2021 data are preliminary.



THANK YOU!